Dell Dock

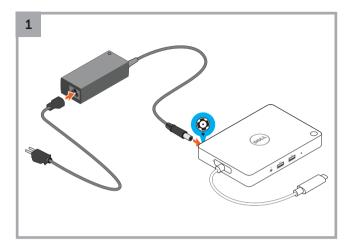
WD15

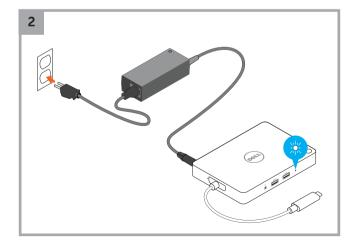
Quick Start Guide

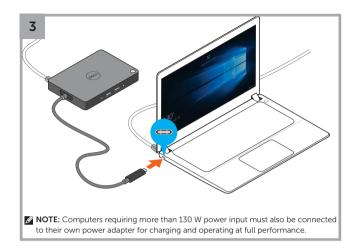
Important


You must update your computer's BIOS and the Dell Dock drivers to the latest versions available at www.dell.com/support before using the docking station.

Older BIOS versions and drivers could result in the Dell Dock not being recognized by your computer or not functioning optimally.





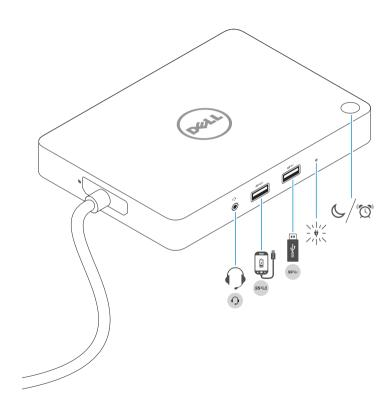


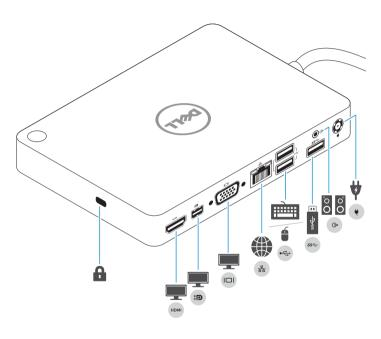






Regulatory model : **K17A**Regulatory type : **K17A001**







Printed in China. 2016-04